



#### ANIMAL HEALTH



Thed of this method?! We have a solution!

#### Cap-Chur Dart Guns

**\$720** 

Cap-Chur Darts

\$6<sup>86</sup> EA

**10cc** 

**7cc** 

5cc

#### Cap-Chur Stainless Steel Rifle



Allows medication of hard to handle animals or those in remote locations with ease. Very accurate at 60 feet.

#### Dart Gun Starter Kit

Dart Gun SS\$720.00	)
Gun Case\$32.00	)
Cap-Chur Loads Brown (50)\$20.95	,
Cap-Chur (15 Darts) 10cc\$102.00	)
Bore Snake\$22.95	,
Hoppe's Solvent\$6.45	,
12cc Disp. Syringe40%	Ç
19 Ga. x 1.5" Disp. Needle30%	Ç
Complete Kit <b>\$905</b> 05	)





10cc Type U **\$6**95 EA

\$20<sup>95</sup> BOX **Brown (Very low)** Green (Low) **Yellow (Medium)** 

**Powerloads** 

#### Hook Doctor



\$**49**<sup>95</sup>









#### ANIMAL HEALTH



#### Freeze Brands



3" x 9/16"	\$280
3 1/2" x 3/8"	§285
3 1/2" x 9/16"	\$294
4" x 3/8"	\$298
4" x 9/16"	\$325
5" x 3/8"	\$435
6" x 3/8"	<sup>\$</sup> 444
Number sets consist of 9 iron	s, 0-8,



the 6 is inverted to make the 9.

#### **Custom Designs**

1 or 2 Character	§165
3 or 4 Character	<b>\$182</b>

#### Hot Knife

Allows for easy removal of twine buildup on bale feeders, processors and manure spreaders. Comes in a 6" length and is 110 volts



**\$152** 



#### **Number Branders**

Vertical Brander Horizontal Brander 2", 21/2", 3", 31/2" and 4" \$475\* (set of three)

Number Brands (nine individual irons) \$985\* 5" & 6" Number Brands (set of five) \$650\*

Also available in 2" and 2 1/2" with 3/16" face. \*220 Volt Available

#### **Electric Branding Irons**

ALL PRICES LISTED BELOW APPLY TO STANDARD 2", 2.5", 3", 3.5", OR 4" LETTERS OR FIGURES.

2" & 2.5" electric branders are made with a thin line 3/16" face, 3" and above with 3/8".

Single letter or figure .......\$165 Two letters or figures .......... \$175 Three letters or figures ..... \$185

> We've got your brand, custom design... NO PROBLEM!!! Call for Quotes!



Replacement Handle Any Model **\$12** 

Factory Installation Only

# Stainless Steel Branding Irons



Figures \$59


Bars & 1/4 Circles \$49

#### Fire Heat Dehorner



3/4" & 5/8" \$43

#### Cattle Oiler Frame



- 2 3/8" Pipe
- Removable Legs

\*\*Back Rubber Sock Not Included

Double Burner Branding Stove with 10' Hose Kit



10'Hose Replacement



**Branding Forks** 

**\$144** 





#### Calf Shelter



\$3,550 8' x 24'

#### Calf Shelter



- 74" Wide x 25' Long x 46" Tall
- Work great to set up in a V-Windbreak
- Lift bar for easy moving

#### For-Most Calving Pen



\$4,295

- 90° pen for easy crowding and nursing
- Rear access door
- Split nursing panel of 34" on both sides
- 4' floor to stabilize pen
- Constructed of 14 gauge tubing
- With top-of-the-line A-25 head gate

#### Belting



#### **Lengths Vary**

11" - 15" \$179/Ft 16" - 19" \$365/Ft

\$5,950

#### Ranchers Calving Pen



- Fully Sheeted
- Removable Corner Post
- Split Crowding Gates
- Head Gate Mount
- Standing Steel Floor Plate
- Curved Side for Crowding
- Side and Back Doors
- Heavy Duty at 1650 lbs
- Crowd Gate Locks Automatically
- Portable or Folding Options Available

Head Gate





#### SS 7 Bar Gates

60" Tall • 14 Gauge 1 5/8" Round Tubing
• All saddle welded construction
• Weld ready greaseable hinges



10'	115#	<b>\$216</b>
	138#	
	155#	
	175#	

#### SS Bow Gates



7 Bar • 14 Gauge 1 5/8" Round Tubing 2 3/8" 3/16" Wall Tube Bow Frame • All saddle welded construction • Greaseable hinges • Slam latches

8'		\$559
_	277#	0.40
12'	318#	\$681

#### SS 6 Bar Gates

52" Tall • 14 Gauge 1 5/8" Round Tubing

All saddle welded constructionWeld ready greaseable hinges

·	
10'	<sup>\$</sup> 199
12'	\$228
14'	<sup>\$</sup> 246
16'	\$ <b>260</b>

#### TB Panels

## SS Tub & Alley





6' Tall 10' Long

\$129

#### TB Bow Gate



10'Long with 4'Gate

\$239

#### SS Tub 10' · 1/2 Tub

\$3,695

10' · 3/4 Tub

\$4,393

10' · Full Tub

\$5,095

12' · 1/2 Tub

\$4,295



#### SS Pasture Gates



16' Long • 4 Bar Heavy Duty Threaded Hinges

\$189





#### Portable Loading Chute



- · Chute is 12' long 29" wide
- · 5' tall sides with 4' of sheet metal
- · Loading floor adjusts from 30" to 52"
- · Gate at both ends of chute
- · Chute may be used to carry 10' and 12' portable panels
- Holds up to 34 panels: 11 panels on each side of the trailer and 12 in the middle

**\$5,450** 

# Portable Panels



10' PANELS

12' PANELS \$19850 **\$245**<sup>25</sup>

# Panel Trailer



**\$2,412** 

Holds 30 Panels

# Deer Panels

7' x 16' 8 Bar



### Gates

**Price** \$111

#### **8 BAR LIGHT DUTY GATE**

- 51" High
- 1" OD 15 gauge tubing
- 3/4" x 12" long eyebolts
  - 42" chain closure
  - 4-20 ft. Lengths




8.0	8 BAR GATES
Open W	idth

4′	°144
<b>6'</b>	<sup>\$</sup> 190
8'	\$209
10'	\$237
12'	<b>\$262</b>
14'	§311
16'	\$332
18'	
20'	

#### **6 BAR LIGHT DUTY GATE**

• 51" High

- 1.66 OD 14 gauge tubing
- 3/4" x 12" long eyebolts
  - 42" chain closure
  - 4-20 ft. Lengths



#### **6 BAR GATES**

V DITT OIT LA	,
Open Width	Price
4,	§151
6'	\$222
8'	<sup>\$</sup> 251
10'	\$274
12'	\$291
14'	\$343
16'	\$382
18'	\$437
20'	\$458

#### Automatic **Gate Latches**



Single Gate Latch Left or Right Available **\$64**00



Double Gate Latch

# **Deer Gates**



Open Width	Price
8,	\$289
10'	
12'	\$340
14'	\$388
16'	<sup>\$</sup> 410





#### Continuous Fence

48" Tall x 20' Long • 1-1/4" 14 Gauge Tubing • Splices & Clips Included



- 3 Bar **\$94** 36" Tall
- 4 Bar \$115
- 5 Bar **\$125**
- 6 Bar **\$140**

HD 6 Bar \$195 Heavy Duty 1 5/8" Bars

#### Freestanding Panel

24' Panel • 5'5" Tall • 740# • 5'6" Legs 2 7/8" Frame • 7/8" Sucker Rod Cross

\$485-10+



#### Stampede Freestanding Panel

6 Bar • 24' Panel • 5' Tall • 535#



\$390 - 5+ \$385 - 20+

### SS Freestanding Panel & 12' Gate



#### Whoa Gates

8 Bar • 65" Tall • Heavy Duty



6' - 132# ...... 8' - 142# ..... 10' - 150# .....

12' - 168# ..... **\$330** 14' - 203# .... **\$378** 

16' - 223# ..... **\$396** 



#### **CORRALS & WINDBREAKS**



### **Super Steel**

#### \$90/Sheet \$85/Sheet 24 or More

24'-6" Long





#### V-Windbreak Design

Notice little or no snow accumulation downwind for several hundred feet.





12" x 13' 6" Sticks \$4795

12" x 26' Sticks **\$0500** 

20" x 13'6" Sticks

# W-Guard Rail





# Rancher Windbreak Panels

7' Tall x 25' Long 10' Removable Legs 22 Gauge \$1,115 10+ \$1,095



SS Sliding Gate



2-3/8" Frame 1-5/8" 14 gauge

**\$915** 



Chinook Windbreak Panels

7' Tall • 24' Long 22 Gauge \$865







## Straight Alley



Single Catwalk
2 Slide Doors
Alley Backstop
Drop down side panel for vaccination access

20° Stationary \$6,595

24' Stationary **\$7,200** 

24' Portable \$8,295

5% OFF STUR-D

**Bale Racks** 



17' \$2,340 27' \$3,100 22' \$2,740

#### **Bottomless Bunks**



24' Long 48' Wide 22' Deep \$1,480

#### Portable Tub & Alley

- 10' Tub
- 24' Adjustable Alley
- Sliding Gate
- Catwalk
- Alley Backstop
- Single Palp Door
- Drop Side Panels
- •Hydraulic Jack

\$15,950

#### PORTABLE CROWDING TUB & ALLEY OPTIONS

Porta-Tub with Adjustable Alley, Single Palpation Door, Single catwalk, Alley Backstop, Hitch Jack & Rolling Door

PTAOM-0015 **\$13,900**\*Add \$2,050 for hydraulic lift jack without pump
\*Add \$850 for manual jack

Porta-Tub with Adjustable Alley, Squeeze Chute, Single Palpation Door, Automatic Headgate, Single Catwalk, Alley Backstop, Hitch Jack & Rolling Door

PTSCM-0036 **\$16,400** 

Alley Backstop	\$242
Rolling Door (includes track)	
Manual Lift Jacks (set of 2)	
Hitch Jack	
12v Hyd. Lift Cylinder Package	\$2,900

# Stationary Crowding Tub & Working Alley

و و القام	
9' Stationary Tub w/ Load-out Door & Catwalk	\$4,995
11' Stationary Tub w/ Load-out Door & Catwalk	\$5,900
Added Sweeper Gate for Stationary Tub	\$900
16' Adjustable Alley w/ Walkways & Backstop	\$4,500
20' Adjustable Alley w/ Walkways & Backstop	\$4,995
Palpation Cage Adjustable Width	\$1,200
Palpation Cage Non-Adjustable	\$960
24' Adjustable Alley w/Walkway & Backstop	\$5,600







# BZ Loading Chute

- Semi loading chute
- Wench adjustable front becomes trailer loading chute **\$7,425**
- Side Door

## Dakota Double Chute

\$8,995

#### Dakota Double Loading Chute

- Main Frame 2 1/16" well pipe
- Sheeting is all 14 Ga. Steel
- 8' wide x 22' long
- Gate at bottom of semi-truck load out
- Gate at front of stock trailer load out
- Weight approx. 3,900#



#### BZ Calf Tables & Alley

- Hydraulic Calf Table
- 6' Hydraulic Alley

Stationary Table & Alley

\$9,195

Portable Table & Alley

**\$11,149** 



Honda Pump w/ Cart \$2,500



Hydraulic Calf Table \$6,995



Manual Calf Table \$2,500







# Stur-D Stationary Loading Chute

#### Super Deluxe Loading Chute

- 10' wide x 23' long
- Gate at bottom of load out on both semi load out and ground load out
- Gate at top of catwalk
- 4' Catwalk

\$11,900





#### A25 & A25T Automatic Self Catch Head Gate



Opening 60" Tall • Overall 69" Opening 28" Wide • Bottom 28" Overall 39" less handle Step Over: 2.5" · Closes To: 6" · 200 lbs. Step Over: 2.5" · Closes To: 6" · 220 lbs.

FMA25 \$1,27500

A25T SPECS

Opening 66" Tall • Overall 73" Opening 28" Wide • Bottom 28" Overall 39" less handle

FMA25T \$1,37500



# Portable Scale Cage



#### 450 Manual Chutes

Stationary Chute \$8,795

A25 Head Gate • 450 Palp Cage with Floor Neck Door Extension • Split Tail Gate Brisket Bar

> Portable Chute \$10.695

A25 Head Gate • 450 Palp Cage with Floor Neck Door Extension • Split Tail Gate Brisket Bar • Tires Included



#### **SPECIFICATIONS**

- 9'4 inside length
- 30" wide at top
- 3 different settings 25", 20" or 16" for calves
- 5'7 tall sides with sheet metal extending 39" from floor
- Tru-Test MP 800 load bars provide 6600 lbs capacity
- EziWeigh 5i Indicator



# Manual Headgate

MODEL 30T SPECS

Opening 66" Tall • Overall 75" Opening Top 27" Wide • Bottom 20" Overall width w/handle open - 67" Step Over: 5.5" · Closes To: 3" · 265 lbs.

(Right) FM30TR

\$83500

Load Bars, Indicator,

Front & Back Slider Gates









### Secondary Tubing

1-1/4" X 1-1/4".	3/16" Wall	\$1.74 per ft
1-1/4" X 1-1/4".	11 Gauge	\$1.25 per ft
1-1/2" X 1-1/2".	3/16" Wall	\$2.09 per ft
1-1/2" X 2-1/2".	14 Gauge	\$1.50 per ft
1-1/2" X 3"	14 Gauge	\$2.08 per ft

#### Sheet Metal

4'x 10'Sheets 14 Gauge **\$108** 



#### Poly Sheeting



#### Chute Mat



6 1/2'x 6 1/2' Tire Mat **\$249** 

#### Alley Mats



3'x 10' Tire Mat \$223 3'x 12' Tire Mat \$289 42" x 10' Tire Mat \$265 42" x 12' Tire Mat \$319

#### **Expanded Metal**



4'x 8'Sheets **Galvanized \$35** 

# Mega Panel

4'x 24'

\$149/Each

*12*+ **\$141** 









#### Dakota Post Drivers

- Makes driving posts easy
- Safely vibrates the posts into the ground
- Drives wood or steel posts
- Ease of operation is ideal for rental applications
- Heavy Duty Mounting Plate 3/4" thickness
- Standard Plumb Bob Chain and Depth Gauge for precise post installation
- Standard Post Puller Chain for removal of unwanted posts
- Several options and tools available
- Extensions available for all models

1850 Model \$7,870

1600 Model \$7,345

1450 Model \$4,059



# Drill Stem

2 3/8"

2 7/8"

\*\*Lengths Vary • Average Length 31'6"

3.5" x 31'

4" x 31'

**\$85**/Stick

\$85/Stick



2 3/8" Clips \$1.03 ea.



2 7/8" Clips \$130 ea.



# Fiberglass Drill Stem



2-3/8" x 30' **\$19**<sup>95</sup>/Stick



## Sucker Rod



#### Drill Stem Pipe Posts

3 1/2" x 10' 2 7/8" x 10'



#### I-Beam

3/4" x 25' ~ \$9.95 7/8" x 25' ~ \$11.95 1"  $\times 25' \sim $12.95$ 

Excellent for Corrals, Windbreaks or Fence Posts

• 8 Lb. Per Ft.

6'	Galvanized I-Beam	<b>\$20/beam</b>
7'	Galvanized I-Beam	\$20/beam
12'	Galvanized I-Beam	\$46/beam
13'6"	Galvanized I-Beam	\$49/beam



#### **FENCING**



#### Red Brand Barbed Wire

Heavy Duty 12.5 Ga. 1320' Rolls



**\$101<sup>95</sup> /Roll \$96**<sup>95</sup>/Roll pallet quantity 27 Rolls Pallet

# T-Posts

1.33# per ft.





T-Posts	0-199	200+
5½,	<b>\$5</b> 60	<b>\$5</b> 32
6'	\$ <b>5</b> 99	<b>5</b> 69
7'	\$ <b>6</b> <sup>99</sup>	\$ <b>6</b> 64

#### Red Brand Barbless Wire



**\$94**95 Each \$92.95/roll pallet quantity 32 Rolls Pallet

# Bekaert

High Tensile ZA Barbed Wire

14 Ga. 2 Pt. 36 Rolls Pallet



Each \$79.95/roll pallet quantity

The ultimate solution for high quality & long life at an affordable price!

- 30% Stronger than 12 1/2 gauge barbed wire
- Strongest Barbed Wire on the Market
- Nominal breaking strength of 1400 lb.
- Zinc Aluminum coating is more corrosion resistant than standard 12 1/2 gauge barbed wires.

# High Tensile Barbless Wire



\$78<sup>25</sup> /Roll **40 Rolls Pallet** 

# Bekaert High Tensile Woven Wire

	V myn	IVINI	11 11 01 0	AL TYM(
> Pricing & Availability	#Horizontal Line Wires	Height Of Wire	Stay Spacing (Distance Between Vert. Wires)	Length Per Roll
<b>\$149</b> 832-6-14 Ga. HTHJ	8	32"	6"	330'
<b>\$249</b> 949-6-12.5 Ga.	9	49"	6"	330'
<b>\$315</b> 1561-6-12.5 Ga.	15	61"	6"	330'
<b>\$470</b> 1775-6-12.5 Ga.	17	75"	6"	330'
<b>\$515</b> 2096-6-12.5 Ga.	20	96"	6"	330'

STANDS UP TO SNOW, LIVESTOCK AND WILDLIFE

- Calving lots
- Wing fence
- Corrals
- Deer proof hay yard fence
- Horse fence







#### FENCING



#### Common Sense Wire Winder



**\$1,595** 

# Fence Buddy Clips 25¢/Each



Perfect for holding wire on metal posts!!!

> Sandhills Gate Latch **\$2,4**50 Short Chain

\$350 24" Chain Extension





Fencing Pliers






#### Black Hills Ponderosa Pine/Montana Lodgepole Pine

**CCA Treated Posts** 

		Price Each	Price/Bdl	Posts/Bdl
4	" x 6'6" Blunt	\$12.79	\$12.15	70
4	" x 6'6" Pointed	\$13.39	\$12.72	70
4	" x 7' Pointed	\$13.05	\$12.40	70
5	" x 6'6" Pointed	\$14.71	\$13.97	50
5	"x 8' Pointed	\$18.59	\$17.67	50
6	"x 8' Pointed	\$25.63	\$24.34	35
6	"x 12' Blunt	\$39.63	\$37.65	35

Many other sizes available! Call for pricing!

# Adjustable Gate Latch



Texas Wire Stretcher

Wire Cutters

\$38



**Bullnose Pliers** 



Large \$80 small \$68

Large W/Hook \$82

#### Post Hole Cleaners

Hole Depth 3' \$139

Hole Depth 4' \$149

Hole Depth 5' \$159



#### Galvanized Barbed Staples

1 3/4".....50# .......**\$107**<sup>75</sup> 2".....**50**#.....**\$107**<sup>75</sup>



\*Doesn't come with uprights

2 3/8"

**\$73**<sup>25</sup>

\$65<sup>50</sup>

Quick slides over pipe posts and quick set screw locks H in place!





#### FEED & FEEDERS



#### Ranch Hand All Season Mineral Tubs

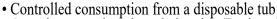
**Ranch Hand** All Season \$14450

Ranch Hand **High Phos** \$152<sup>95</sup>

**Ranch Hand** High Phos w/Biomoss \$16250



- · Little to no loss by rain, snow, wind or spillage
- · Designed for range conditions
- · Supplements high forage diets
- · Encourages consistent, year round consumption
- · Discourages over consumption
- · Provides high levels of macro and micro minerals
- · Contains a quality vitamin package



- Organic trace minerals and vitamins (Designed for yearlings, breeding and pregnant cows, and breeding bulls in areas with copper and zinc deficiencies)
- Calcium and phosphorus levels complementary to grasses and forages
- Higher levels of trace minerals and vitamins
- Weather resistant, consistent consumption and ZERO waste
- High bio-availability maximizes absorption of trace minerals for enhanced performance, faster immune response and improves conception rates
- Reduces phosphorus excretion, prevents water bellies, optimizes mineral cost and performance





# Crystalyx

20% \$132 30% \$144





#### **Badlands Feed Bunk**

V-pan style allows for easy clean out and drainage. All feed falls to the center of the bunk making it easier for live stock to eat.

• 37.5" Wide x 20'Long

- Three Bunk Legs
- Center Drainage
- Chain Loops
- 12ga. Bunk Pan
- 7 Ga. Bunk Ends



Feed Bunk Brackets **\$120** 

\*Feed bunk sold separately





### **FEEDERS & BUNKS**





Stur-D 9 $^{\circ}$  Hay-Saver Feeder  $^{\$}1,050$ 

Stur-D Open Top Feeder \$1,380



Stur-D 14' Oval Feeder \$1,380

SS Single Bale Feeder

**\$1,025** 



Mineral Feeder **\$187**<sup>95</sup>





Vern's Bale Feeder \$586

#### Vern's Feed Bunks



Regular 16'x 24"x 8" \$595



Deep 16'x 30" x 11"

#### Welker Cake Feeders Digital Counter





UTV FEEDER 650# CAKE \$3,565

#### Guard Rail Bottomless Bunk

1,170#



- Guard rail sides
- 2-3/8" Drill Stem top rail
- 3/8" Solid Steel Ends
- Sides 24" Tall
- 42" Outside
- 37" Inside
- 26'Long
- Drill Stem Carry Bar



#### Common Sense Feed Bunks

20'Long • 45" Wide • 14" Deep 28" Tall • 850# • 10 Gauge

\$1,075





#### **WATER PRODUCTS**



# High Density Polyethylene Pipe Virgin 4710 Resin • 200 lb. PSI • SDR11



2"	2,000' rolls	85¢/ft
1-1/2"	2,000' rolls	58¢/ft
	•	48c/ft

#### Tank Bird Ramp



#### Hydrant Guard



#### Fiberglass Tanks





10' Rour	nd 1185 Gal	\$1,729
12' Rour	nd 1500 Gal	\$2,429
7' x 12'	1150 Gallon	\$1,875
7' x 20'	1940 Gallon	\$2,995

### Tire Tanks

\*\*Call for discounts on semi-load pricing



8'	. \$675
11-12'	
11' with Bottom	§1,800



8' with Bottom & Riser \$1,37**5** 



8' with Bottom \$1,080



2 Hole Drinker 7' \$1,685 8' \$2,175



Pancake Float 4x12 \*6325



SS 1in Float Valve

# **Badlands Waterer**

Stainless Steel



\$1,679 48" Long x 26" High

28 Gallons





#### **WATER PRODUCTS**



#### **Cobett Waterers**

Earth-Heated



87" Base Tube Large Bowl \$1,170 Small Bowl \$975

Large Bowl - 2 Head At A Time 100 Head Cows 18 Gallon Bowl

Small Bowl - Single Head 35 Head Cows 5 Gallon Bowl

• Low/no traffic - OK • No heat - OK • No concrete - OK • Open drinking area • Bull-tough • Buried system

• Easy plumbing access • Horses, Cattle, Bison, Sheep

### Cobett Tire Mat



10' X 10' Mat
Hole for Cobett in center

\$589



#### **Dual Wall Culverts**



12" x 20'	\$255
	\$273
18" x 20'	\$290
24" x 20'	\$375
30" x 20'	\$630
36" x 20'	\$775
48" x 20'	\$1,360



#### Ritchie Waterers



0mni 3 \$1,119

Water Capacity 10 Gallons 31.5"L x 22"W x 33"T Drinking Height 26" 100 Head Capacity

0mni 5 \$1,285

Water Capacity 16 Gallons 40"L x 23.5"W x 33"T Drinking Height 26" 150 Head Capacity 0mni 10 \$1,759

Water Capacity 28 Gallons 40.5"L x 40.5"W x 31.5"T Drinking Height 26" 275 Head Capacity



Apex Xtra Flow Float Valve
1" with 3/4" Adapter \$6395

Working pressure: 4-175 psi.

LONG LIFE
HIGH FLOW
LESS STOCK DAMAGE




DELTA HARROWS

Hydraulic Fold Harrows

24' \$10,495 28' \$11,250 32' \$12,859


\$13,959



#### **Delta Harrow Features**

- Two-way flexible tynes, cold-formed and built to last.
- Our 5" of tyne means more tyne for your money 5/8" diameter.
- 15" tires with extra long bolt-through spindle and reinforced axle.
- Hydraulic cylinder mount is made from 1" solid steel, maximizing flotation and durability.
- Top mounted lift cylinder enhances flotation and longevity.
- Extra long hitch tongue for sharp turning when paired with other equipment.
- Heavy duty cast hitch, 2000 lb. jack, safety chain standard equipment.

#### **Badlands Horse Feeder**



- Fork pockets for moving with pallet forks
- Bucket brackets at the top to move with grapple bucket. \$1.669
- · Knotless Hay Net
- Round tube & rounded edges
- Durable powder coat

## **Badlands Rock Grapple**



72" Wide 33" Grapple Opening **\$2,595** 

# Stur-D Drop-In Auto Gates



12' \$2,195 16' \$2,680 24' \$3,780 20' \$3,160

Wing Set \$395

Fiberglass Huts





Works great for: Yard Storage **Hunting Blind** Chicken Coop

